

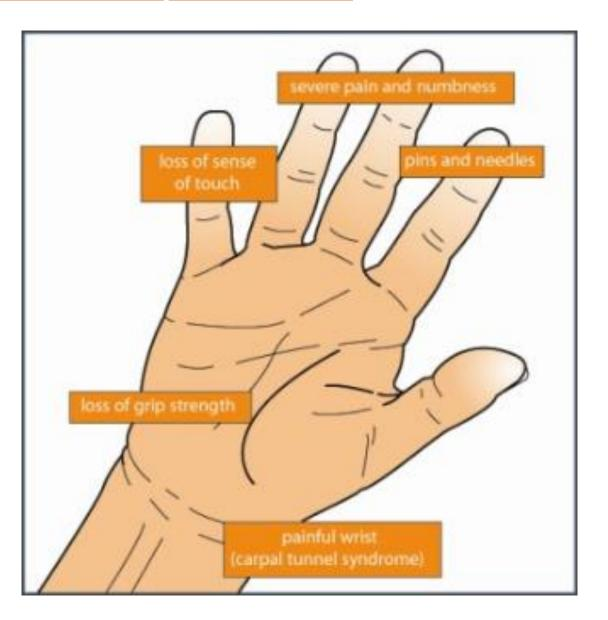
Hand-Arm Vibration Syndrome

Hand-Arm Vibration Syndrome (HAVS) is the medical term for damage that may occur to the fingers, hands and arms as a result of working with vibrating tools or machinery. Vibration injuries are divided into three subgroups:

- 1. Neurological injuries
- 2. Vascular injuries
- 3. Musculoskeletal injuries

Impact:

- Unable to hold a mobile phone or a pint
- Unable to do intricate work eg tie a shoelace, undo small buttons
- Sleepless nights



HOW LIKELY ARE YOU TO DEVELOP HAVS?

10% of employees exposed at the exposure action level will contract HAVS within 12 years or within 6 years if exposed to the exposure limit level. (HSE)

"Exposure below the Action Value cannot be considered safe..." (HSE)




D _y , years	4	8	12	15
A(8), m/s ²	7	3.7	2.5	2.0
Daily Exposure Pts	784	219	100	64

Established correlation between time to vascular damage (white finger) and average daily exposure

INDUSTRIAL DISEASE RIDDORS*

HAVS





Hand Arm Vibration Syndrome, 805

LEGAL OBLIGATIONS

The Control of Vibration at Work Regulations 2005 and associated guidance requires the following;

- Elimination or control of vibration exposure risk to As Low As Reasonably Practicable (ALARP).
- An assessment of the risks to employees from exposure to vibration, including assessment of employees' daily exposure to vibration.
- Information, instruction and training to tool users and their managers.

A suitable and sufficient assessment of HAV exposure risk requires a determination of;

- duration of exposure and;
- probable vibrationmagnitude during exposure.

Meeting HSE Legidlation

The HSE exposure point system to quantify risk

To estimate HAV exposure risk – time of exposure and the representative vibration magnitude of each tool used cumulated across all tools each day.



100 points (8 hrs of a tool with 2.5 m/s^2)



Take action to reduce exposure.

1 in 10 develop HAVS in 12 years at this level.

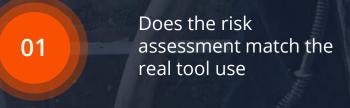
400 points (8 hrs of a tool with 5 m/s 2)



Do not work above this level.

1 in 10 develop HAVS in 6 years at this level.

_	40	800		_							
	30	450	900								
	25	315	625	1250							
	20	200	400	800							
	19	180	360	720	1450						
	18	160	325	650	1300						
_	17	145	290	580	1150						
_	16	130	255	510	1000						
_	15	115	225	450	900	1350					
	14	98	195	390	785	1200					
	13	85	170	340	675	1000	1350				
Vibration =	12	72	145	290	575	865	1150	1450			
	11	61	120	240	485	725	970	1200	1450		
	10	50	100	200	400	600	800	1000	1200		
m/s ²	9	41	81	160	325	485	650	810	970	1300	
	8	32	64	130	255	385	510	640	770	1000	1200
	7	25	49	98	195	295	390	490	590	785	865
	6	18	36	72	145	215	290	360	430	575	720
_	5.5	15	30	61	120	180	240	305	365	485	605
	5)-	13	25	- 60	- 40 0 -	▶ (150)	200	250	300	400	500
	4.5	10	20	41	81	1/10	160	205	245	325	405
_	4	8	16	32	64	96	130	160	190	255	320
	3.5	6	12	25	49	74	98	125	145	195	245
-	3	5	9	18	36	54	72	90	110	145	180
	2.5	3	6	13	25	38	50	63	75	100	125
	2	2	4	8	16	24	32	40	48	64	80
	1.5	1	2	5	9	14	18	23	27	36	45
	1	1	1	2	4	Ş.	8	10	12	16	20
		15 m	30 m	1 h	2 h	3 h	4 h	5 h	6 h	8 h	10 h
						Daily exp	osure time)			



How representative is vibration data used for risk assessments

Inadequate or ineffective controls.

Operator competency

04

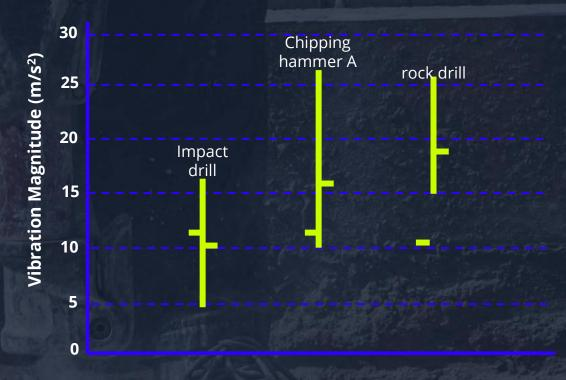
05


Is the right tool being used for the job

Why does HAVS still dominate RIDDORS?



04









HOW GOOD ARE YOUR RISK ASSESSMENTS?

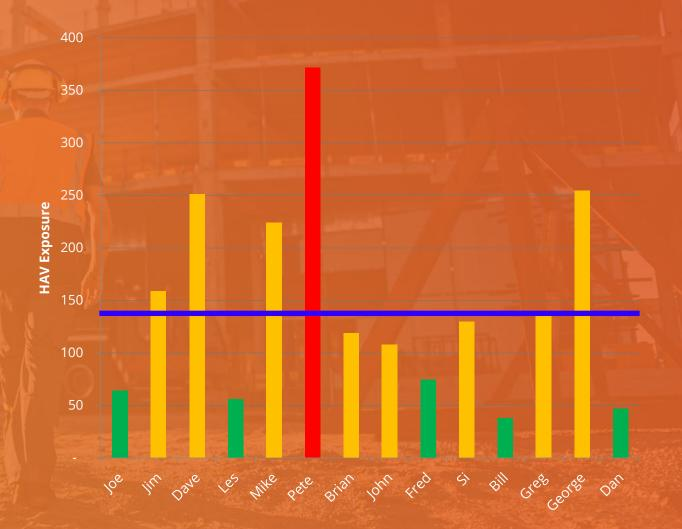
What is the risk to the individual?

A company requested a case study to understand the effectiveness of a generic risk assessment of HAV exposure risks.

A number of 2 man and 3 man teams were tasked with digging same sized hole in the same type of road with the same tool type

The task based assessment from the typical excavation time and average vibration concluded that for a 2 man team the exposure should be no greater than 140

Chart displays the max exposure risk experienced for each individual when digging one hole while sharing the work*.



HAVWEAR 2 Concurrent Assessments





Pre-determined expected vibration magnitude



Trigger time of Tool Use

Tool Exposure Points (TEP)

COMPLIANT with HSE Guidance



Real use sensed vibration magnitude



Trigger time of Tool Use

Sensed Exposure Points (SEP)

Independently validated by the IOM

HAVWEAR

4thalert 20 sec

3rd alert *10 sec*

2nd alert 5 sec

1st alert 2 sec

Alerts
Beeps & vibrates

ELV exceeded

EAV exceeded

Split into 3
equal parts
to display
incremental
increases in
exposure.

Below EAV

Colour bar displays exposure action values



RISK ASSESSMENT SHOULD BE A CONTINUOUS PROCESS

PLAN, DO, CHECK, ACT

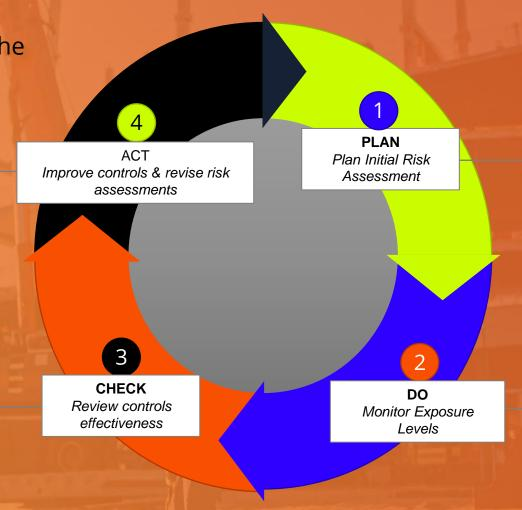
Management method for the control & continuous improvement of risk

Review the performance of controls and identify improvements to reduce risk ALARP.

HAVWEAR sensed data can identify unexpected risk in the management of HAV exposure

Real use vibration magnitude insight

- Tool and accessory performance issues
- Operator competency



Initial risk assessments of employees exposed to vibration are required to establish an appropriate set of controls and determine if occupational health screening is required.

Monitoring can help validate risk assessments.

Tool mounted and wearable on the wrist devices can be used to monitor HAV exposure.

APPROXIMATELY RIGHT OR EXACTLY WRONG

Assessment / Monitoring

Measurement

Can be suitable for monitoring HAV exposure all day from multiple tool use and assess exposure as required by "The Control of Vibrations at Work Regulations 2005".



A wrist or tool mounted HAV monitor* does not measure in full **compliance to ISO5349**.



A grip mounted vibration magnitude measurement which can be compliant to ISO5349...



... will not be suitable for monitoring HAV exposure all day from multiple tool use.









Connected Worker Technology

Connecting tasks, workers and risk monitoring to improve H&S processes and employee behaviour

HOISE PROXIMITL DUST VIBRATION. PANIC **REACTEC ANALYTICS** PERIMETER

A system that can grow with you Add third party monitoring systems

Lone worker support

A single system incorporating powerful analytics to manage aggregated risk data from a suite of personal monitors

Universal & Flexible Ecosystem

Turning personal risk data into actionable intelligence

Monitor and assess health and safety risks by aggregating data from multiple monitoring systems into one ecosystem.

Work more efficiently and make better decisions with a single interface to manage multiple risks



Intuitive analytics - More easily monitor and revise your measure of controls with a rich data set transformed into informative analytics



Flexible and powerful – Manage multiple risks at a corporate and individual level



Real-time risk management – Reduce risk and protect employees with onsite and remote management solutions

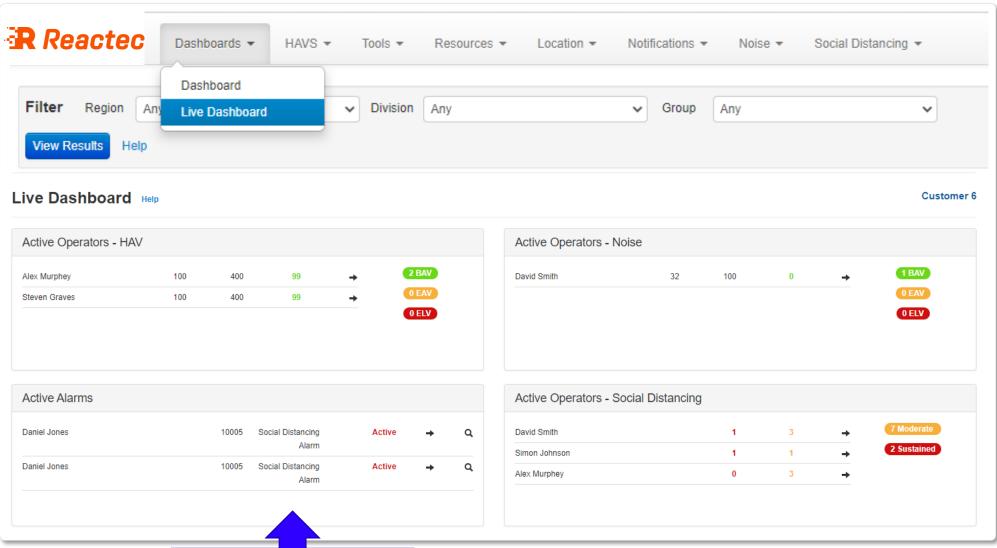


Corporate control of devices and data - On demand daily allocation of monitors removing reliance on employee ownership (includes the world leading Reactec HAVwear watch (HAVS risk))



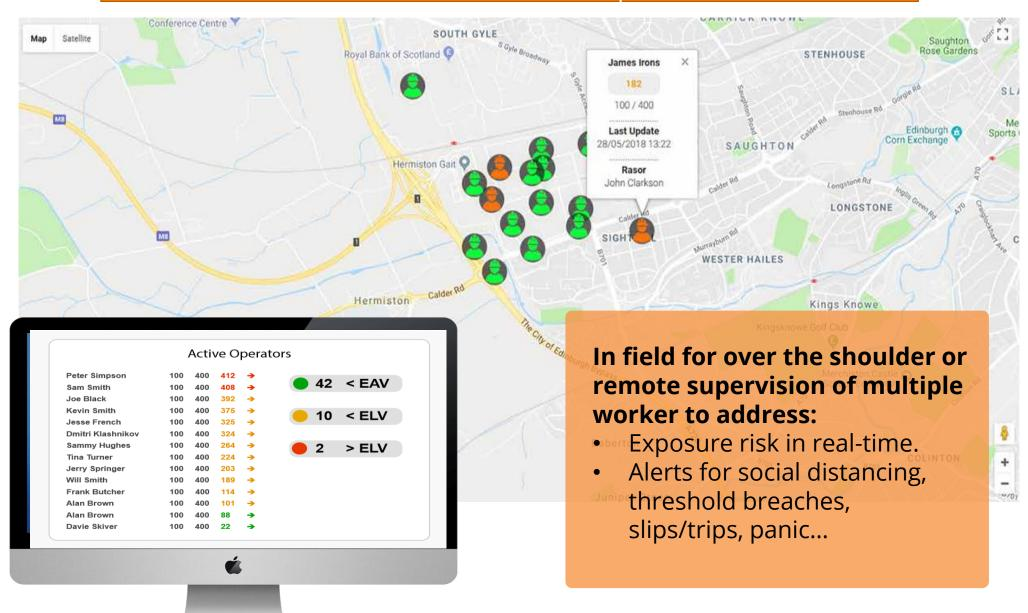
Future proof - Third party integration means you can add your existing or preferred systems into the Reactec Ecosystem*

Live Analytics Data



Monitor the situation of live alerts and alarms

Onsite & Remote Supervision



EVIDENCE YOUR PREVENTION ENGINEERING

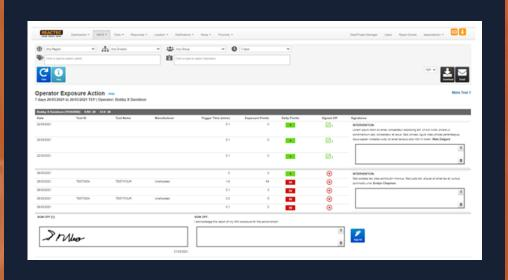
Record & Monitor Control Measure Success

Log applied control measures and track their effectiveness in reducing risk by the impact on workforce average daily HAV exposure.



Log & Authenticate Interventions

Log intervention notes allocated to individual employees and electronically sign to acknowledge.



THE REACTEC PREVENTION ENGINEERING APPROACH - WHY

Regulations & the HSE	Civil litigation	Employee care		
Prioritise and verify the effectiveness of your controls	Robust and credible evidence to assist in defence of claims	Real life assessments of individual HAV exposure		
Enhanced real-time HAV exposure risk assessments.	reconce delence breparation costs			
Design, prioritise and record controls based on data analytics.	Auditable and tamper proof	Ensure individuals are not at increased risk of developing HAVS		
Evidence of control Effectiveness GDPR compliant data management		Consolidate employee H&S monitored data		

End Thank you